Factors Affecting Root Rot Control in Mulched Avocado Orchards

Jim Downer,¹ Ben Faber,² and John Menge³

Additional index words. Ashburner system, biological control, cellulase, microbial activity, *Persea americana*, *Phytophthora cinnamomi*

SUMMARY. Mulches can exert positive (disease controlling) or negative (disease enhancing) potential when applied to young avocado (*Persea americana*) trees. Regulation of root disease in avocado is a complicated process that is affected by host resistance, inoculum density, temperature, soil salinity and soil water potential. There are short-term immediate effects from mulching and subtle long-term effects that regulate disease caused by the root rot pathogen *Phytophthora cinnamomi*. Short-term effects include increased soil moisture and soil temperature moderation. Long-term effects include increases of: soil mineral nutrients, soil aggregation and drainage; microbial activity; and cellulase enzyme activities. Biological control of *Phytophthora* in mulched soil is partially regulated by cellulase enzyme activities. This soil enzyme concept of biological control is discussed in regard to the classical Ashburner method of biological control.

Mulch is any material applied to the soil in a layer thick enough to cover its surface. Mulch can be made from manure, sludge (biosolids), sawdust, crop residues, wood chips, straw, shredded prunings, plant foliage, paper, plastic or other polymers, sand, gravel or rock. Although most of these materials can influence growth of crops, variability of organic substrates makes it difficult to draw unifying conclusions on how to use mulch to control plant diseases. Since the effects of individual mulch types on specific diseases and crop systems are likely unique, a decision to use mulch for disease control should be supported with research on what a specific mulch will do in a specific disease situation.

In this paper we will specifically discuss root disease of avocado caused by *Phytophthora cinnamomi*, conditions favoring disease in organic systems and other mulch effects that may regulate disease.

Soil mineral nutrition

Organic mulches can significantly increase soil mineral nutrients such as nitrogen, phosphorus, potassium, calcium, magnesium and boron (Bin, 1983; Jacks et al., 1955; Stephenson and Schuster, 1945). Mulches may serve an important role in nutrient cycling.

¹Farm advisor, University of California Cooperative Extension, 669 County Square Drive, Suite 100, Ventura CA, 93003; corresponding author.

²Farm advisor, University of California Cooperative Extension, 669 County Square Drive, Suite 100, Ventura CA, 93003. ³Professor, Department of Plant Pathology, University of California, Riverside, CA 92521.

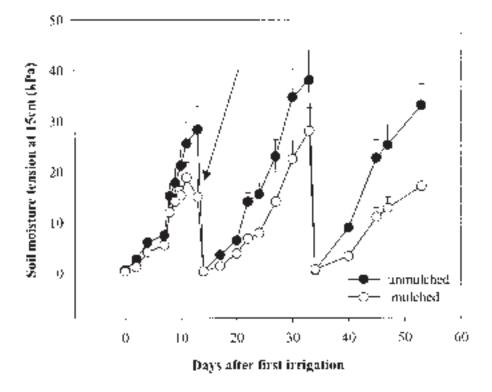


Fig. 1. Soil moisture tension under mulched and unmulched trees (from Downer, 1998). Each point represents the mean of 16 replications; bars are the sE, 15 cm = 5.9 inches, 1 kPa = 20.9 lb/ft².

Mulches simulate litterfall in forests; a process necessary to nutrient cycling of minerals from deposited organic materials back into the trees that produced the litter. Over time, significant mineral nutrient increases are made to mulched soil and these are directly related to mulch thickness at application. Certainly in tropical agriculture, nutrient management is an important aspect of disease control because nutrient depleted plants are more susceptible to many diseases (Agrios, 1997); however, in the Mediterranean climate of California, nutrients are rarely limiting and in steady supply from organic or inorganic fertilizers. Although mulches add nutrients to soil as they mineralize, we do not feel that this plays a significant role in the limitation of root disease in California groves since nutrients are not limiting. However, for growers in the transition from conventional cropping systems to organic methods, mulching provides an organic source of plant minerals consistent with the guidelines of certified organic production methods, prevents nutrient deficiencies and conditions that might otherwise favor disease development.

Negative mulch and disease interactions

Mulch applications can have unintended disease exacerbation effects if plants growing under them are not managed properly or if mulch is applied incorrectly. Mulches conserve soil moisture by reducing evaporation from the soil surface and by increasing the water holding capacity of some soils (Downer and Hodel, 2001; Robinson, 1988); therefore, mulched soils are usually wetter than unmulched soils. Diseases favored by wet soil conditions such as those caused by *Phytophthora* can be exacerbated by mulch shortly after mulch application.

Because thick layers of organic mulch insulate the soil and prevent

Table 1. Growth and root length of avocado from mulched and unmulched soils. All within treatment comparisons of mulch and no mulch effects are significant for each rootstock according to significant (P < 0.05) analysis of variance and mean separations by Waller's K ratio t test. 1.00 m³ = 35.31 ft³ and 1.0 cm = 0.39 inch. Table adapted from Downer et al., 2001c.

Rootstock	No mulch		Mulched	
	Canopy vol (m ³)	Root length (cm)	Canopy vol (m ³)	Root length (cm)
Duke 7	1.56	13.3	3.39	19.0
Thomas	3.96	5.1	4.91	14.5

absorption of heat during the day and radiation of heat at night, they can increase the danger of frost and so predispose young or tender plants to diseases that follow frost or freeze injury.

Missapplication of mulches (mounding around the stem) can also result in injury or disease of mulched trees and shrubs. We have seen canker fungi infect trees when mulch covered the stem of a woody plant at its crown (where stem and roots are joined).

Amelioration of diseasepredisposing factors

Mulches can reduce some of the environmental conditions that predispose plants to root disease. Conditions affecting the susceptibility of plants should be carefully considered when attempting to limit Phytophthora diseases (Duniway 1983). Mulches reduce fluctuations in soil temperature, sometimes resulting in reduced plant stress and improved root growth especially where summer temperatures are high. Since soils dry more slowly under mulches, soil salinity does not increase or spike as sharply as drying unmulched soils. Salinity is a major predisposing factor to disease from Phytophthora. (McDonald, 1982, 1984; MacDonald et al., 1984). Increasing soil salinity makes roots more susceptible to attack from *Phytophthora* by inhibiting root defense systems. The avoidance of large swings in soil salinity as soils dry and are rewetted helps roots to resist infection, especially in avocado a tree that is very surface rooted.

When organic mulches decompose, the soluble carbon moves down into soil layers forming polysaccharides that bind clay particles into microaggregates (Tisdall and Oades, 1982). Over several years, this organic aggregation can increase drainage characteristics of heavy soils, decreasing saturation times and increasing infil-

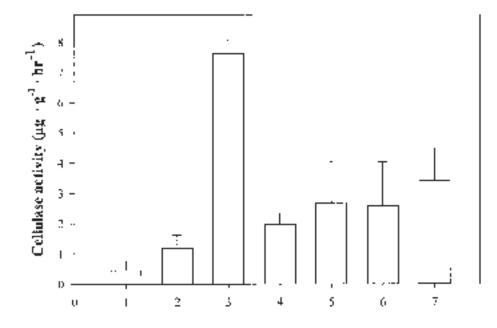


Fig. 2. Cellulase activity of mulches inoculated with various wood decay fungi. Enzyme activities are micrograms glucose released from carboxymethylcellulose substrate per gram of sample per hour (from Downer, 1998). Treatments: 1 = soil, no mulch; 2 = mulch, no fungi; 3 = *Ceraceomyces tessulatus*; 4 = *Chaetomium globosum*; 5 = *Agrocybe molesta*; 6 = *Cyathus olle*; 7 = *Phanerochaete chrysorbiza*. Bars indicate LSD_{0.05}.

tration rates (Martens and Frankenberger, 1990). Continual mulching with organic substrates improves soil permeability, soil drainage, and aggregate development (Merwin et al., 1994). Thus, the long-term outlook for control of root diseases caused by Oomycete fungi in mulched soils is still quite good. In our work with avocado, we observed this in a tensiometer study of mulched and unmulched trees (Fig. 1). The arrow in Fig. 1 indicates a data point where the mulched soil matric potential has sharply fallen while the tensiometer values of unmulched trees continues to rise. This reading was taken 30 min after the start of an irrigation and clearly indicates tensiometer response under mulches is much faster, thus revealing greater infiltration rates in mulched trees. We also observed considerable runoff of microsprinkler irrigated unmulched trees while mulched trees had little or no runoff.

Microbiological effects of mulches (biological control)

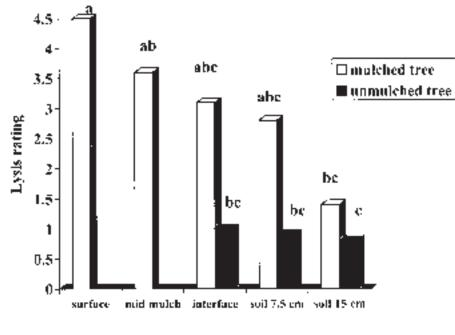
Microbial antagonism, hyperparasitism, and phenomena that exploit one or several organisms against root pathogens are viable alternatives to chemical control and are being researched vigorously around the world (Erwin and Ribeiro, 1996). For growers transitioning to organic methods there are few if any fungicidal tools; thus biological control is looked upon as a viable control method for limiting disease. Mulched soils nearly always support larger and more diverse populations of microorganisms than do unmulched soils (Broadbent and Baker 1974; Downer et al., 2001a). Such organisms (bacteria, fungi and actinomycetes) are thought to inhibit fungal pathogens via competition, parasitism and antibiosis.

The Ashburner system of biological control is well known and frequently cited (Cook and Baker, 1983) as a method for reduction of Phytophthora cinnamomi in avocado groves. The origins of the system came from observations that the root rot pathogen P. cinnamomi could not be recovered in rainforest soils even though these were down slope from infested cleared lands. This inspired the grower Guy Ashburner to attempt to recreate rainforest conditions in his grove by increasing organic matter content through mulching and by the addition of lime and manures. Since cleared jungle soils are soon depleted of base cations especially calcium and

since pH usually falls, lime was a necessary component. The Ashburner method utilizes copious additions of organic mulches as well as a calcium source such as lime or gypsum to suppress root rot disease. The method was experimentally investigated by Broadbent and Baker (1974) and thoroughly reviewed by Cook and Baker (1983) in their classic text on biological control. Baker (1978), theorized that rain forest ecology may suppress Phytophthora because high organic matter, calcium, and nitrogen levels stimulate antagonist microorganisms; the soil pH becomes favorable for bacteria, high organic matter and calcium levels increase soil structure and drainage; high calcium levels increase host resistance; and healthy plants remove water from the soil thus decreasing waterlogging. Association of bacteria with dying hyphae of *Phytophthora* in the Ashburner system promised hope for disease control and has provided a quest for plant pathologists to find new biological control organisms with the qualities necessary to institute control in soils that are conducive to disease. However, most microbial antagonists that were selected and tried in subsequent field studies produced very limited results (Malajczuk, 1983). Despite all the theory and research, no single mechanism or organism has ever been conclusively associated with biological control of *P. cinnamomi* in the field.

Downer (1998) adapted the Ashburner method for California avocado growers. Recycled yard trimmings are the primary organic matter source. Calcium is supplied by gypsum instead of limestone and we have omitted manures since most growers use inorganic fertilizers. For transitional farmers manures could be substituted for conventional inorganic fertilizers. The method has shown some success in controlling the disease in replanted orchards. Mulches may be used to promote growth and yield of avocado in Phytophthora infested soils but care must be taken not to over-irrigate since mulches tend to increase soil moisture. Since *Phytophthora* rapidly reproduces in saturated soil, any disease amelioration from mulching can be lost if soil moisture remains saturated during long periods of time.

The Ashburner system is a frequently cited example of how biological control of a soilborne fungus can be



Sumple location

Fig 3. Lysis of *Phytophthora* in mulched and unmulched soils at various soil depths (from Downer, 1998). Bars with the same letter are not significantly different according to $LSD_{0.05}$; 7.5 cm = 2.95 inches, 15 cm = 5.9 inches.

successful. Still, there has been little progress understanding the underlying mechanisms of control in this system. Yard trimmings mulches appear to stimulate abundant, healthy root development in the vicinity of the mulches and increase growth of avocado (Table 1). We found that mulches increased microbial activity and cellulase enzyme activities relative to unmulched control trees (Downer et al., 2001a). Mulch enzyme activities correlated well to increased populations of saprophytic fungi growing in mulches. In our studies of wood chip mulches, we found that wood decay fungi predominated there and these fungi produced exogenous cellulase enzymes (Fig. 2). These enzymes are known to lyse cell walls and prevent sporulation by Phytophthora, because the cell walls of Phytophthora are composed of cellulose and related glucans. We have seen increased lysis of Phytophthora in mulches compared to unmulched soils (Fig. 3) We also have shown that cellulase and other glucanases are destructive to the various life history stages of Phytophthora cinnamomi (Downer et al., 2001b). We believe these enzymes are the inhibitory factors toward Phytophthora that have been reported in mulch, many suppressive soils, and in the Ashburner system. The presence of cellulytic enzymes in mulches

protects roots growing there from attack by *Phytophthora*. This protection is not afforded roots produced in deeper soil layers, because the enzymes are absorbed and deactivated on clay particles (Harter and Stolzy, 1971). Thus, although the mulching system controls the disease, control is limited to organic layers in soils.

Long term effects of continuous mulching (more than 5 years) have not been well studied or reported in the literature. Additional studies are also needed on the effects of amending heavy textured, Phytophthora infested, soils prior to planting. For growers that want to transition from conventional farming systems to an organic approach for avocado production, it is possible to limit disease due to Phytophthora cinnamomi, supply adequate nutrition and save water with the application of coarse organic vardwastes mulches. Mulches should have a high carbon to nitrogen ratio to favor colonization by wood decay fungi. During this transition, growers should be cautious in their management of water as mulching (early after application) can exacerbate excess soil moisture and promote disease. Over longer periods (after at least 2 years) mulching in concert with careful irrigations should help control root disease in avocado groves.

Literature cited

Agrios, G.N. 1997. Plant pathology. 4th ed. Academic Press, San Diego, Calif.

Baker, K.F. 1978. Biological control of *Phytophthora cinnamomi*. Intl. Plant Prop. Soc. Comb. Proc. 28:72–79.

Bin, J. 1983. Utilization of green manure for raising soil fertility in China. Soil Sci. 135:65–69.

Broadbent, P. and K.F. Baker. 1974. Behavior of *Phytophthora cinnamomi* in soils suppressive and conducive to root rot. Austral. J. Agr. Res. 25:121–137.

Cook, R.J. and K.F. Baker. 1983. The nature and practice of biological control of plant pathogens. Amer. Phytopathol. Soc. Press, St. Paul, Minn.

Downer, A.J. 1998. Control of avocado root rot and *Phytophthora cinnamomi* Rands in mulched soils. PhD diss., Univ. Calif., Riverside.

Downer. J. and D. Hodel. 2000. The effect of mulching and turfgrass on growth and establishment of *Syagrus romanzoffiana* (Cham.) Becc., *Washingtonia robusta* H.Wendl. and *Archontophoenix cunninhamiana* (H. Wendl.) H. Wendl. & Drude in the land-scape. Sci. Hort. 87:85–92.

Downer, A.J., J.A. Menge, and E. Pond. 2001a. Association of cellulytic enzyme activities in eucalyptus mulches with biological control of *Phytophthora cinnamomi* Rands. Phytopathology 91:847–855.

Downer, A.J., J.A. Menge, and E. Pond. 2001b. Effects of cellulytic enzymes on *Phytophthora cinnamomi* Rands. Phytopathology 91: 839–846.

Downer, J., J.A. Menge, H.D. Ohr, B.A. Faber, B.S. Mckee, E.C. Pond, M.G. Crowley, and S.D. Campbell. 2001c. The effect of yard trimmings as a mulch on growth of avocado and avocado root rot caused by *Phytophthora cinnamomi*. Yearbook Calif. Avocado Soc. 83:87–104.

Duniway, J.M. 1983. Role of physical factors in the development of *Phytophthora* diseases, p. 175–187 In: D.C. Erwin, S. Bartnicki-Garcia, and P.H. Tsao (eds.). *Phytophthora*: Its biology, taxonomy, ecology, and pathology. Amer. Phytopathol. Soc., St. Paul, Minn.

Erwin, D.C. and O.K. Ribeiro. 1996. *Phytophthora* diseases worldwide. Amer. Phytopathol. Soc. Press, St. Paul, Minn.

Faber, B., A.J. Downer, and J.A. Menge. 2001. Differential effects of mulch on citrus and avocado. Acta Hort. 557:303– 307.

Harter, R.D. and G. Stolzy. 1971. Forma-

tion of clay protein complexes. Soi. Sci. Soc. Amer. Proc. 35:383–389.

Jacks, G.V., W.D. Brind, and R. Smith. 1955. Mulching. Commonwealth Bur. Soil Sci. Tech. Comm. 49.

MacDonald, J.D. 1982. Effect of salinity stress on the development of *Phytophthora* root rot on chrysanthemum. Phytopathology 72:214–219.

MacDonald, J.D. 1984. Salinity effects on the susceptibility of chrysanthemum root to *Phytophthora cryptogea*. Phytopathology 74:621–624.

MacDonald, J.D., T.J. Swiecki, N.S. Blaker, and J.D. Shapiro. 1984. Effects of salinity stress on the development of *Phytophthora* root rots. Calif. Agr. 38:23–24.

Malajczuk, N. 1983. Microbial antagonism to *Phytophthora*, p. 197–218. In: D.C. Erwin, S. Bartnicki-Garcia, and P.H. Tsao (eds.).

Phytophthora: Its biology, taxonomy, ecology and pathology. Amer. Phytopathol. Soc. Press, St. Paul, Minn.

Martens, D.A. and W.T. Frankenberger. 1990. Modification of infiltration rates in an organic amended irrigated soil. Agron. J. 84:707–717.

Merwin, I.A., W.C. Stiles, and H.M. van Es. 1994. Orchard groundcover management impacts on soil physical properties. J. Amer. Soc. Hort. Sci. 119:216–222.

Robinson, D.W. 1988. Mulches and herbicides in ornamental plantings. HortScience 23:547–552.

Stephenson, R.E. and C.E. Schuster. 1945. Effect of mulches on soil properties. Soil Sci. 59:219–230.

Tisdall, S.J. and J.M. Oades. 1982. Organic matter and water-stable aggregates in soils. J. Soil Sci. 33:141–163.